

NEXUS™50 REAR POD RETROFIT INSTRUCTIONS

NOTE: Ensure that all relevant personnel read the points listed below and that a copy is passed on to staff involved with the installation. Please also refer to the 'Manual Handling Operations Regulations 1992' during the handling of the product and materials used for installation.

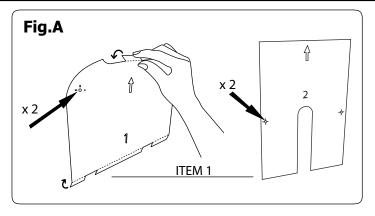
KIT CONTENTS:		
ITEM 1.	Installation Template	x 2
ITEM 2.	M5 Screw	x 4
ITEM 3.	Pod Sleeve	x 1
ITEM 4.	Reservoir/Liner	x 1
ITEM 5.	Pod Lid	x 1
	ITEM 1. ITEM 2. ITEM 3. ITEM 4.	KIT CONTENTS: ITEM 1. Installation Template ITEM 2. M5 Screw ITEM 3. Pod Sleeve ITEM 4. Reservoir/Liner ITEM 5. Pod Lid

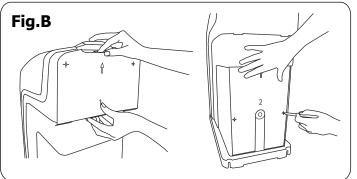
TOOLS REQUIRED FOR INSTALLATION:

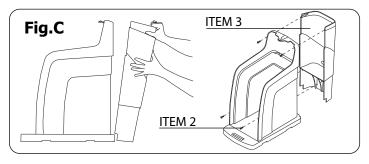
- Pencil
- Hand Held Drill
- 5mm Drill Bit
- Pozi or Phillips Head Screw Driver

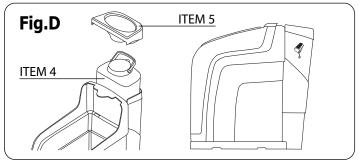
FITTING:

- 1. Punch out the 4 holes marked on the templates (Item 1) and fold the tabs along the dotted lines (Fig. A).
- 2. Locate Template 1 as shown in Fig. B. The three bottom tabs should fit around the two protruding sack retention stubs and the top tab should fit into the recess by the handle. Hold the template firmly in place and mark the two holes.
- 3. Locate Template 2, as shown in Fig. B, ensuring that the circle in the back of the Nexus 50 lines up with the top of the arc in the template. Hold firmly and mark the two holes.
- 4. Remove the templates and drill the 4 marked holes with a 5mm drill bit.
- 5. Remove the door of the Nexus 50 and line up the Pod Sleeve (Item 3) as shown in Fig. C. Using the 4 Screws supplied (Item 2) secure the Pod Sleeve from inside the Nexus 50.
- 6. The Reservoir or Liner (Item 4) can now be inserted into the Pod and the Pod Lid (Item 5) snapped on top to complete the assembly (Fig. D).











Glasdon and Nexus are trademark of Glasdon Group and its subsidiaries in THE U.K. AND OTHER COUNTRIES.

Replacement components are available direct from GLASDON.

GLASDON cannot be held responsible for claims arising from incorrect installation, unauthorised modifications or misuse of the product.

Issue 1 © Copyright 2010

Glasdon U.K. Ltd reserves the right to alter specifications without prior notice.

April 2010 C000/0359



Glasdon U.K. Limited Preston New Road BLACKPOOL Lancashire FY4 4UL Tel: 01253 600410

Fax: 01253 792558 E-mail: sales@glasdon-uk.co.uk Web: www.glasdon.com